

E L E M E N T S ® by Hardware Resources

## ELEMENTS®



Hardware Resources believes in the quality, integrity and reliability of their products and warrants all products to be free from any defects in material and workmanship.



Kitchens have become the ultimate space for multitasking –we cook, dine, entertain, play, and even use it as a home office. It is the hub of the home making it the ideal candidate for clutter and disorganization.

Take control of your kitchen with Elements by Hardware Resources line of easy-to-install cabinet organizers. With just a screwdriver and a few minutes, you can quickly restore order in your kitchen giving it that extra level of functionality and space.





# It's That Easy!



## Measure

Measure your cabinet's interior width, depth and height. Hold your tape parallel to the cabinet's walls. Note any pipes, shelves, or hinges that may affect actual available space.



## Set

Set your organizer in place making sure you can open and close the cabinet door easily. If the organizer installs on the cabinet door, consider marking two points to help with alignment.




## Secure

Using your Phillips screwdriver and the screws provided, secure your organizer in place.



Items shown in use: MPLO215-R (top) and MPPO215-R (bottom)

## **Pullout Cookware & Lid Organizers**



## **Pullout Lid Organizer**

Great for organizing cookware lids
Roll out drawers make it easy to reach items
stored in the back of your cabinet

Holds up to 7 lids

100 lb rated full-extension ball bearing slides Mounts to cabinet bottom or shelf Heavy-duty wire construction Installs with just 4 screws (screws included)

Item:	MPLO215-R	
W:	11 3/8"	
D:	18 ¾"	

H: 61/4"

Minimum cabinet opening: 11 ½"

Finish: Chrome





## **Pullout Cookware Organizer**

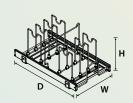
Great way to keep your cookware organized, separated and easy to find

Holds most cookware sizes and brands
Adjustable dividers to fit most cookware sizes
100 lb rated full-extension ball bearing slides
Mounts to cabinet bottom or shelf
Installs with just 4 screws (screws included)

Item: MPPO215-R

W: 11 3/8"
D: 18 3/4"
H: 10 15/6"

Minimum cabinet opening: 11 ½"



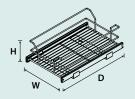
# Cookware & Appliances

### **Pullout Wire Baskets**

Bring items from the back of the cabinet up front with a smooth glide Heavy-duty wire construction 100 lb rated full-extension ball bearing slides Mounts to cabinet bottom or shelf Installs with just 4 screws (screws included)

Available in 3 sizes

Item:	MBPO15-R	MBPO18-R	MBPO21-
W:	11 3/8"	14 %"	17 %"
D:	19 11/16"	19 11/16"	1911/16"
H:	6 3/16"	6 3/16"	6 3/16"
Minim	um cabinet op	ening:	
	11 ½"	14 ½"	17 ½"
Finish:	Chrome	Chrome	Chrome

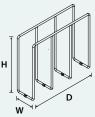




## **U-Shaped Tray Organizer**

Great for organizing baking sheets, muffin tins, cutting boards and pizza pans Use two or more to organize larger cabinets Mounts to bottom of cabinet Easily installs with just 4 screws (screws included)

Item:	TD-PC-R	
W:	3 7/16"	
D:	11 34"	Īſ
H:	9 15/16"	н
Minimum cabinet opening: 6"		
Finish: Chrome		w`





# Food Storage



# Extra Trays for use with Door Mount Tray Systems

Sold separately. 1 tray per box.



## **Door-Mount Tray Systems**

Ease over-crowded cabinets by putting your doors to work

Great for storing spices and other small containers in wall cabinets. base cabinets and pantries

Mount in lower cabinet for cleaning supplies or trash bag storage

Kit includes 2 pieces of 18" track and 2 trays

Extra trays sold separately Use multiple kits for large pantry doors

Easily installs with just 4 screws (screws included)



## **Deep Door-Mount** Tray System

Item: DMS6-PC-R

11 %6" D: 5 15/16"

H٠ 18 1/8"

Minimum cabinet opening: 12"

Finish: Chrome



#### Extra Deep Tray

Item: DMT6-PC-R

11" W· D: 5 1/8" Н: 3 1/16"

Minimum cabinet opening: 12"

Finish: Chrome

## Door-Mount Tray System

Item: DMS3-PC-R

W: 11 %6" D: 3 1/8" H٠ 18 1/8"

Minimum cabinet opening: 12"

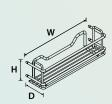
Finish: Chrome

## Extra Tray

Item: DMT3-PC-R

W· 11" D· 3 1/16" 3 7/16"

Minimum cabinet opening: 12"



# Food Storage



## Single Shelf Lazy Susan

Great for organizing dry goods, cans, bottles or jars

360 degree revolving tray

Heavy-duty wire construction

Mounts to cabinet bottom or shelf

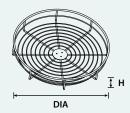
Fits 24" diagonal corner cabinet, base cabinets or pantries

Installs with 4 screws (screws included)

Item: MLSR18-S-R

Dia: 17 5/6"

Minimum cabinet width and depth: 18"





## 3-Tier Spice Pulldown

Great for organizing spices and small jars in your cabinets

Remove clutter of small, hard-to-reach items

Simple pull-down motion gives access to 3 tiers of organization

Heavy-duty wire construction

Mounts to cabinet bottom or shelf

Installs with 4 screws (screws included)

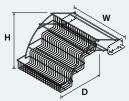
Item: TTSPD-R

W: 14 %6"

D: 10 %6"

H: 8 5%"

Minimum cabinet opening: 15"



## **Bar Accessories**





#### Stemware Rack

#### Items:

STEM1-DBAC-R (Brushed Oil Rubbed Bronze)
STEM1-PC-R (Polished Chrome)
STEM1-SN-R (Satin Nickel) shown above

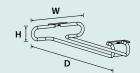
Holds up to 3 glasses

Mounts to underside of cabinet shelf Installs with just 2 screws (screws included)

#### **Dimensions:**

W: 4 1/16"

H: 1"



#### Wine Bottle Rack

#### Items:

WBH-DBAC-R (Brushed Oil Rubbed Bronze)
WBH-PC-R (Polished Chrome) shown above
WBH-SN-R (Satin Nickel)

Holds 2 bottles

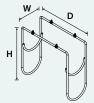
Mounts to underside of cabinet shelf Installs with just 4 screws (screws included)

#### Dimensions:

W: 3 15/16"

D: 9 5/16"

H: 91/16"



#### Available in 3 finishes:



Brushed Oil Rubbed Bronze



Polished Chrome



Satin Nickel

# Cleaning Solutions



## 3-Tier Dishcloth Rack

Keep dish towels tucked under the sink and easily accessible

Holds 3 standard dish towels

Mounts to inside of cabinet door

Installs with just 2 screws (screws included)

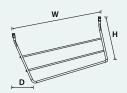
Item: DTH-PC-RW: 12 ¾"D: 15/6"

Minimum cabinet opening: 13 1/2"

6 1/16"

Finish: Chrome

H·



## Over-the-Door Towel Bar

Keep dish towels handy
Stainless steel construction won't rust
No screws required – just hang it over the door
Fits standard cabinet doors & drawers
(%"–¾" thick)

Hem: OTDTHSS-R

W: 9¾"

D: 2¾"

H: 2½%"

Minimum door width: 12"

Finish: Stainless Steel





## **Pullout Cleaning Supply Caddy**

Great for cleaning supplies and other products frequently stored under the sink

Easily access hard-to-reach items

Removable caddy allows you to simply pick it up and take it with you

Plastic liner tray catches drips

100 lb rated full-extension ball bearing slides

Heavy-duty wire construction

Mount either left- or right-handed to get around existing plumbing

Mount under your sink to cabinet bottom Installs with just 4 screws (screws included)

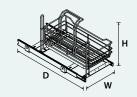
SCPO2-R Item:

> W: 11 5/8" D: 1911/16"

15 15/16" Minimum cabinet opening: 12"

Finish: Chrome

H:



# Cleaning Solutions



## Sink Front Tipout Trays

Great for hiding sponges and scouring pads from sight

Create functional storage space by converting false drawer fronts to functional storage space

Slim design for use with large sinks

Tray is easily removable for cleaning

2 finishes available: stainless steel and white plastic

2 widths available: 11" and 14"

2 tipout trays per box

4 self-closing tipout hinges and installation screws included

#### Stainless Steel

27"

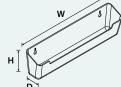
Item:	TOSS11-R	TOSS11S-R	TOSS14-R	TOSS14S-I
W:	11 11/16"	11 11/16"	14 13/16"	14 13/16"
D:	2"	1 %6"	2"	1 9/16"
H:	3"	3"	3"	3"
Minimum cabinet opening:				

27"



33"

33"



## White Plastic

Item:	TO11-R	TO11S-R	TO14-R	TO14S-R	
W:	11 11/16"	11 11/16"	14 13/16"	14 13/16"	
D:	2 1/16"	2"	2 1/16"	2"	
H:	3"	3″	3"	3"	
Minimum cabinet opening:					
	27"	27"	33"	33"	

## **Trash Can Solutions**





## **Pullout Trash Can Systems**

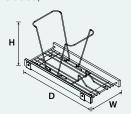
Great for maximizing floor space while minimizing offensive odors 100 lb rated full-extension ball bearing slides

Heavy-duty wire construction Works with ELEMENTS™ 35 qt or 50 qt can (sold separately)

Mount to the cabinet door with optional Door Mounting Kit (sold separately)

Single or double can units available 3 finishes available

Installs with just 4 screws (screws included)



Minimum cabinet opening height: 35qt 21" with lid, 20" without lid 50qt 25" with lid, 24" without lid

#### Chrome


Item:	CAN-EBMSPC-R 35 qt or 50 qt single	CAN-EBMDPC-R 35 qt double	CAN-EBMD50PC-F 50 qt double
W:	10 1/4"	13 <sup>15</sup> /16"	15 3/16"
D:	22 1/16"	22 1/16"	22 1/16"
H:	13"	13"	12 13/16"
Minir	mum cabinet openi	ng:	
	10 ½"	15"	15"

### Black

Item:	CAN-EBMSB-R	CAN-EBMDB-R	CAN-EBMD50B-R
	35 qt or 50 qt single	35 qt double	50 qt double
W:	10 1/4"	13 <sup>15</sup> /16"	15 ¾6"
D:	22 1/16"	22 1/16"	22 1/16"
H:	13"	13"	12 13/16"
Minii	mum cabinet openi	ng:	
	10 1/5"	15"	15"

#### White

Item:	CAN-EBMSW-R 35 gt or 50 gt single	CAN-EBMDW-R 35 at double	CAN-EBMD50W-R 50 gt double	
W:	10 1/4"	13 <sup>15</sup> /16"	15 ¾16"	
D:	22 1/16"	22 1/16"	22 1/16"	
H:	13"	13"	12 13/16"	
Minimum cabinet opening:				
	10 ½"	15"	15"	



## Door Mounting Kit for Pullout Trash Can System

Items

CAN-DOORKITPC (Chrome) CAN-DOORKITB (Black) CAN-DOORKITW (White)

Mount the Pullout Trash Can System to your cabinet door with this kit

Pull out your trash can with one simple motion

Fits most cabinet doors

Installs with just 8 screws (screws included)

## **Plastic Trash Cans & Lids**

Great for keeping odors contained and trash hidden

Use with ELEMENTS™ Pull Out Trash Can System





## 35 qt Trash Can

Items:

CAN-35 (Black)

CAN-35W (White) CAN-35GRY (Grey)

### 50 qt Trash Can

Items:

CAN-50 (Black)

CAN-50W (White)

CAN-50GRY (Grey)

## 35 qt Trash Can Lid

For use with a 35 qt Trash Can (sold separately)

Items:

CAN-35LID (Black)

CAN-35LIDW (White)

CAN-35LIDGRY (Grey)

CAN-35LIDG (Green)

## 50 qt Trash Can Lid

For use with a 50 qt Trash Can (sold separately)

Items:

CAN-50LID (Black)

CAN-50LIDW (White)

CAN-50LIDGRY (Grey)

CAN-50LIDG (Green)

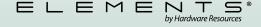
## Did you know?

An organized cabinet does more than improve the function of your kitchen. It gives you the gift of time. No longer will you spend time and energy digging for items buried in your cabinets. Let our line of 11 Minute Cabinet Organizers do the work for you!



Don't see what you're looking for in store? Ask an associate to special order any items from the catalog.

Your Hardware Resources Dealer:





Scan this QR code with your smartphone or mobile device for more information.

